Data Acquisition and Supervisory Control System for Environmental Parameters in Greenhouse

Kratika Sharma^{#1}, Hemendra Shrimali^{#2}, Jaideep Sing Hada^{#3}, Abhishek Chattri^{#5}

Abstract: In this project the process variables like Temperature, Humidity are sensed and their continuous reading is transferred to a remote PC via wireless. The project was initially computed and monitored on LabVIEW software and then its hardware circuit is prepared. The minimum response time between sensing and controlling is very small (few milliseconds). Minimum response time for ON and OFF the control relay was found in micro seconds. The parameter range can be controlled by the programmer controller.

A greenhouse environment parameters monitoring system based on wireless communication technology has been developed, which realizes the measurement, summary and control of temperature, humidity and the other parameters.

Keyword:- Microcontroller, relay, sensor, VRS, etc...

1. I.INTRODUCTION

In our project a greenhouse environment parameters monitoring system based on wireless communication technology has developed, which realizes the measurement and control of temperature, humidity and the other parameters at different places. DAQ (Data Acquisition) is defined as the process of taking a real-world signal as input, such as a voltage or current any electrical input, into the computer, for processing, analysis, storage or other data manipulation or conditioning.

LabVIEW (Laboratory Virtual Instrument Engineering Workbench) is a graphically-based programming language developed by National Instruments. Its graphical nature makes it ideal for Test and Measurement (T&M), automation, instrument control, data acquisition, and data analysis applications.

Earlier techniques are available to monitor and control the required environmental parameters for the particular crop. It is particularly crucial to analyze the methods which can effectively manage the proper environment. We use of wireless sensor network for the large area is now becoming popular in greenhouse technology of precision agriculture.

A greenhouse environment parameters monitoring system based on wireless communication technology has been developed, which realizes the measurement, summary and control of temperature, humidity and the other parameters.

II.WORKING

Our project is developed for industrial purpose as well as domestic purpose also which is sense the Temperature and Humidity at different places and control by AC (Air conditioner), heater and ventilator respectively. In this project the real data (Temp. & Humidity) are sense by sensor to environment. These digital data are transmit from sensor to microcontroller for calculating and controlling the parameter. After calculating data are controlled the field devices such as AC, Heater and Ventilator via relay. The LED are used for indication that the devices is ON or OFF. The project is required 12V power supply which are gating to step down transformer.

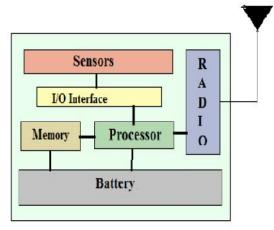


FIG 1. Typical Sensor node

Fig.

III. CIRCUIT DIAGRAM

Fig 2 shows the circuit diagram of the Data Acquisition System. The circuit diagram shows that the environment parameter such as Temperature and Humidity are controlled, manipulate and computed by the Data Acquisition System and transmit the data on PC via RF station. We take the output through relay.

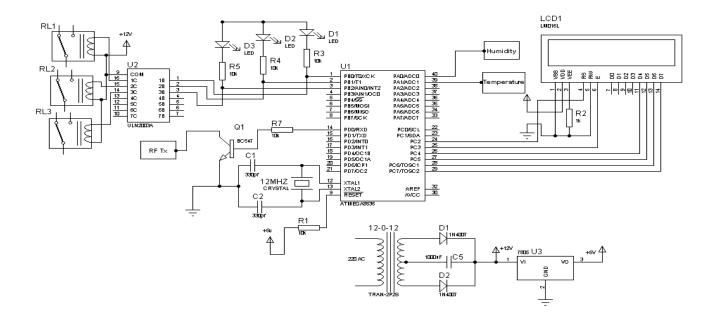
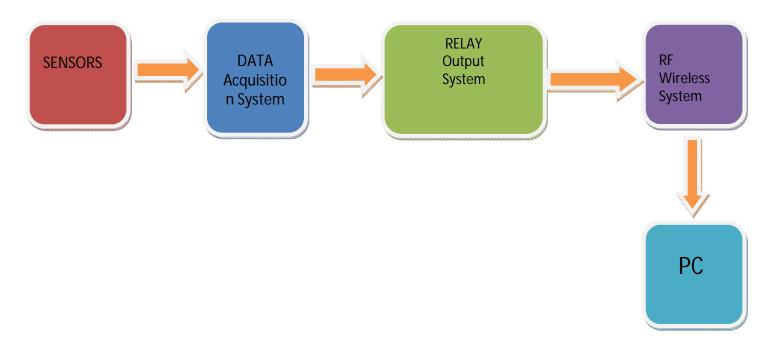


Fig 2 Circuit Diagram





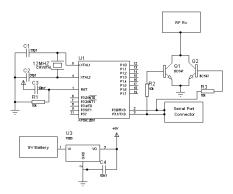


FIG :- 3 Shows the circuit diagram of the RF system

V. SYSTEMIC SOFTWARE

The systemic software includes data acquisition, data receiving and transmission by wireless and action program of every terminal, communication subprogram between PC and microcontroller, and data processing subprogram by PC. The program of microcontroller and PC are coded by Assembly language and LAB-view Software respectively.

Microcontroller program is present as follows:-

Dim Temp As Word Dim Hum As Word Dim Settmp As Byte Dim Sethum As Byte Dim I As Byte Start Adc Readeeprom Settmp, 1 Readeeprom Sethum, 2 If Settmp > 100 Or Sethum > 100 Then Settmp = 30'28-30 Sethum = 60'50-60 End If Main: Do Gosub Tmp Gosub Humidity I = Settmp - 2If Temp > Settmp Then Portc.0 = 0If Temp < I Then Portc.0 = 1 I =Sethum - 10 If Hum > Sethum Then Portc. 1 = 0If Hum < I Then Portc.1 = 1 Initlcd Cls Lcd "TEMP.="; Temp; "S.T.="; Settmp Lowerline Lcd "HUM.="; Hum; "S.H.="; Sethum If Pinb.0 = 0 Then If Settmp ≤ 100 Then Settmp = Settmp + 1

Cls Lcd "SET T.="; Settmp Waitms 200 Writeeeprom Settmp, 1 End If If Pinb.1 = 0 Then If Settmp > 0 Then Settmp = Settmp - 1Cls Lcd "SET T.="; Settmp Waitms 200 Writeeeprom Settmp, 1 End If If Pinb.2 = 0 Then If Sethum ≤ 100 Then Sethum = Sethum + 1 Cls Lcd "SET HUM=" ; Sethum Waitms 200 Writeeeprom Sethum, 2 End If If Pinb.3 = 0 Then If Sethum > 0 Then Sethum = Sethum - 1Cls Lcd "SET HUM="; Sethum Waitms 200 Writeeeprom Sethum, 2 End If Waitms 200 Loop End Tmp: Temp = Getadc(0)Temp = 50 * TempTemp = Temp / 102Waitms 100 Return Humidity: Hum = Getadc(1)Hum = 5 * Hum Hum = Hum / 33Waitms 100 Return

Sensors are mounted on Data Acquisition System. The DAQ System has some electronic component such as resistor, transistor, wire bus, connectors, LEDs for indication, LCD for display, microcontroller, and relay for output. These all components are perfectly designed for manipulate, computed and controlled the Real parameter through environment, its designed are called DAQ System.

In the DAQ system the Relay are use for output system which is controlled the AC, Heater and Ventilator ordered by microcontroller and according to real environment parameter such as Temperature, Humidity respectively.

These Data are transmit on PC through RF signal (wireless system). The received Data are computed

International Journal of Engineering Trends and Technology- Volume3Issue5- 2012

and controlled on LabVIEW software, these LabVIEW soft

software is installed in PC.



VI. ACTUAL DIAGRAM

Fig 4 PCB circuit design



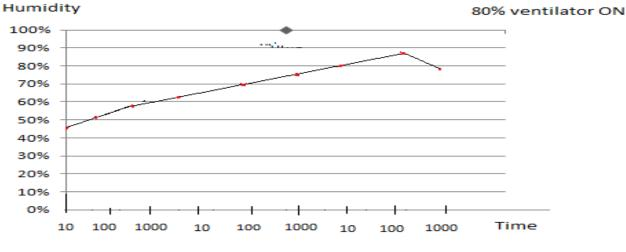
Fig 5 RF section

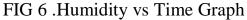
Time (milliseconds)	10	100	1000	10	100	1000	10	100	1000
Humidity (%)	48 %	52 %	58%	62%	70%	75%	80%	85%	79%

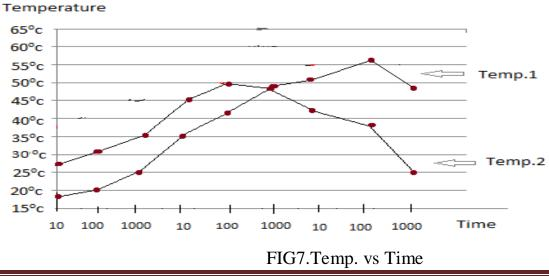
Humidity :- 80	% Ventilator ON
----------------	-----------------

Time (milliseconds)	10	100	1000	10	100	1000	10	100	1000
Temp.1	18°c	20°c	25°c	35°c	42°c	48°c	51°c	56°c	48°c
Temp.2	27°c	32°c	35°c	45°c	50°c	49°c	43°c	38°c	25°c

Temp.1:- 20°c Heater ON, 50°c Air Conditioner ON Temp.2:- 25°c Heater ON, 45°c Air Conditioner ON







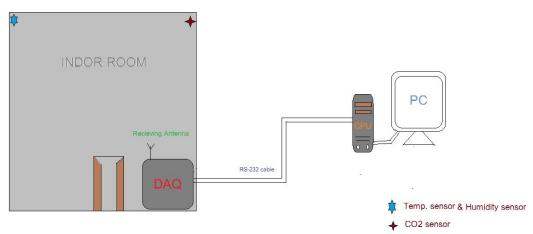


FIG8. overview of the model

VII. CONLUSION

The measurement and control system for environment parameters in greenhouse based on wireless communication technology is developed and initially experimented. The experimental results indicate that the system has some features as follows:

(1) It is applied to agriculture vegetable greenhouse can commendably overcome the disadvantage of traditional measuring and controlling system in greenhouses.

(2) It can be kept long distance, real time monitoring for parameter of greenhouse and the information can be obtained of greenhouse at any time.

(3) It has the advantages of not needing cables, low power consumption, cheap cost, good robustness, flexible extension, convenient installing over the traditional measurement and control system. And I also concluded that the LABVIEW software is more sophisticated, reliable and give accurate result. LABVIEW software is supportable for engineering student for designing and also supportable for supervisory of the plant.

VIII.REFERENCES

1] Kang Weixin. Design of Charged Wireless Communication Interface Based on Bluetooth Technique. Heilongjiang Institute of Technology, 2002, 16(3):24-26.

- 2] Tan Liang , Hu Ji. Design of the Wireless Multi Point Temperature Gathering System Based on nRF9E5, Journal of Hangzhou Dianzi University, 2006,8(4):31-34.
- Zhu Weihua. Design of Wireless Data collection System Based on Single RF Transceiver. Nanhua University, 2003, 17(2):6-9.
- 4] Zhang Baohua, Li Shining, Teng Wenxing, and etc. Development and design of greenhouse testing and control system based on wireless sensor networks. Microelectronics & computer, 2008, 25(5): 154-157.
- 5] Zhang Weigang. Communication principle and technology. Xi'an: Xidian university press,2002,pp.182-185.
- 6] Li Wenzhong. Short-range wireless data communication entry and the actual combat [M]. Bei hang University Press,2002, pp89-93.
- 7] Rick Bitter, Taqi Mohiuddin, Matt Nawrocki "LAB-VIEW Advanced Programming Techniques" second edition book, National Instruments.