# A Novel Approach for Three-Level Power Feature Improvement Rectifier

Anita Ningappa, Dr. Nagabhushan (Associate Professor)

Departmnet Of Electrical And Elctronics Pda College Of Engineering Kalabragi-Karnataka-India

Abstract — A elevated viability bridgeless threelevel power feature cure rectifier be projected. The course plan of things to come rectifier contains four metal oxide semiconductor field-swav transistor switch, and the pivot revival issues of the switch are discarded. In like manner, the projected rectifier among three voltage level decreases the influence adversities, consonant parts, voltage examinations, and electromagnetic block. in the direction of manage the cross section present and the yield electrical energy reasonably, a feed-forward apparent electrical energy compensator with the mode selector is made; with presetting the working motivation behind the structure electrical energy, this compensator improve the manage condition. As such, the projected three-level PF-C rectifier through made organize figuring gives elevated elevated sufficiency excellence and power Preliminary outcomes subject to a 1-kW model are given to evaluate its introduction and check the examination.

# Keywords-PFC, MOSFET, AC-DC.

### I. INTRODUCTION

particularly the sustainable power sources. The sustainable power sources like photovoltaic clusters and energy units produce yield voltages at low dimension. All together for proficient utilization of low dimension voltage, it must be ventured up with the end goal of handy use or ventured up and altered before interfacing with lattice. Worldwide vitality utilization will in general develop constantly. To fulfill the interest for electric power against a foundation of the exhaustion of convectional, fossil assets the sustainable power sources are ending up increasingly famous.

In gadgets, a chopper circuit is utilized to allude to various sorts of electronic exchanging gadgets and circuits utilized in power control and sign applications. A chopper is a gadget that changes over fixed D-C contribution to a variable D-C yield voltage straightforwardly.

In power gadgets applications, since the exchanging component is either completely on or completely off, its misfortunes are low, and the circuit can give high effectiveness. Be that as it may, the current provided to the heap is spasmodic and may require smoothing or a high changing recurrence to maintain a strategic distance from unwanted impacts. A D-C control supply is utilized in a large portion of the apparatuses where a consistent voltage is required. D-C represents Direct Current, in which the present stream is unidirectional. The procedure of D-C change should be possible by D-C Converters.

## **II. LITERATURE SURVEY**

**MiaosenShen proposed,** A staggered dc– dc control change framework with different dc sources proposed in this paper. With this transformation framework, the yield voltage can be changed ceaselessly with no attractive parts. With this attractive less framework, high temperature task is conceivable. Power misfortune and proficiency examination is given in the paper. Examination results demonstrate that the framework does not require a larger number of semiconductors or capacitance than the customary lift converter. Trial results are given to affirm the investigation and control idea.

**Singh, B. Singh, B. Gurumoorthy,** Numerous yield Switched Mode Power Supplies (SMPSs) for (PCs) regularly portray incredibly terrible power quality records at the utility interface, for example, absolute symphonious mutilation of the info current being over 80%, control factor being lower than 0.5 and yield voltage guideline being poor. They disregard the breaking points of consonant discharges set by global power quality measures.

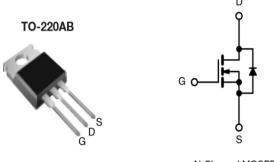
### **III. METHODOLOGY**

The necessity of strong state air conditioning dc converter for the improvement of intensity quality from the power factor remedy perspective it decreases the absolute symphonies twisting at contribution to air conditioning mains. Also, gives the smooth dc yield and this need spur the few topologies dependent on the power hardware converter. i.e buck, lift and buck-help. The method of activity of lift converter is persistent current mode is turned out to be prevalent because of decrease of electromagnetic interface (EMI). The advancement of the customary lift converter is expounded regarding improved qualities accomplished by other topology dependent on lift converter. The traditional lift converter for the power factor remedy isn't progressively solid and effective due to misfortunes

and complex development produces a need of new creation for the influence factor rectification which will increasingly proficient and straightforward in development, quicker in exchanging and the most significant gainful as far as economy and now for this another idea is presented called single inductor three-level scaffold.

## **IV. HARDWARE USED**

**IRF-840 MOS-FET:** It is a third era control MOS-FET among the most excellent combine of rapid exchange, ruggedized widget arrangement, small onopposition and cost-effectiveness.it is favoured for mechanical application where manage dispersion level be approximately 50 W. The small temperate resistance and low down package charge include to its big recognition all from side to side the company.



N-Channel MOSFE

Fig 3.1 IRF-840 MOS-FET

I am utilizing MOS-FETs as a switch as a result of its attributes which are given underneath:

- MOS-FET is dominant part transporter gadget.
- It is a voltage control gadget. Yield is constrained by controlling the door voltage.
  Drive circuit is basic it ought to give steady door voltage.
- Fast exchanging.

# A. DRIVER CIRCUIT:

The explanation behind a driver circuit be towards control a power semiconductor contraption from OFF-state to the ON-state and the a different way. To diminish brisk power spread in the midst of trading, the turn-on and turn-of must be restricted. Along these lines, that control contraption puts little vitality in the dynamic locale. In the onexpress the drive circuit have to give sufficient drive ability towards stay the power control in the on state anywhere the transmission disasters be low down. The drive circuit is prerequisites to give transform tendency to the door to restrict turn of period and towards make sure that the machine remnants in the off position and isn't initiate on with wander away momentary symbol complete with the trade of previous supremacy contraption. The characters of correctly arranged entrance driver circuit are according to the supplementary.

•It interfaces among the manage circuit and the power control.

•It heightens the organize sign towards the measurements necessary towards force the power button.

•It moreover gives electrical withdrawal among power and control circuits.

•The door drive circuit required to offer protection to the power contraption.

# B. ARDUINO ME-GA 2560:

An Arduino board contains a 8-bit Atmel AV-R microcontroller with comparing sections to empower programming and combination into various circuits

The Arduino Mega 25-60 is a microcontroller board subject to the ATmega25-60. It has 54 propelled data/yield pins 16 straightforward wellsprings of information, 4 UA-RTs (gear consecutive ports), a 16 MH-z valuable stone Oscillator, a US-B affiliation, a power jack, an IC-SP header, and a reset catch.

# C. PF-C CONTROL CIRCUIT:

It is a control circuit to Control the voltage and current. It comprises of PL-L, Voltage controller, current controller and mode selector. IR-1152PFC Control circuit I-C is utilized.

# D. SPECIFICATION:

AC Input Voltage	85-24VA
Maximum output power	350W
Frequency	46-63 z

## **V. IMPLEMENTATION**

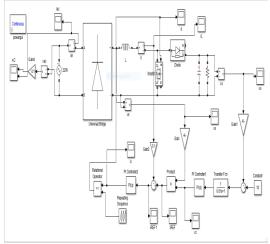


Fig 5.1 schematic diagram

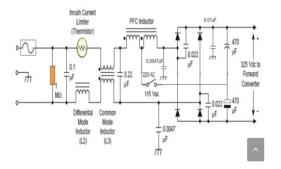
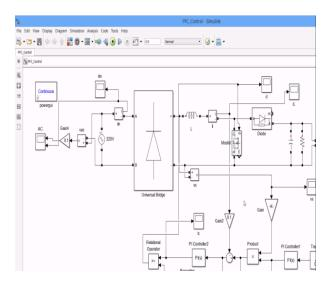


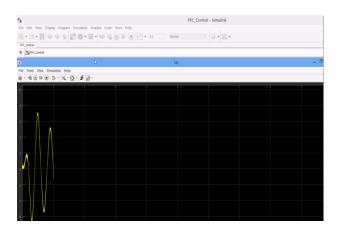
Fig 5.2 schematic diagram

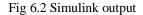
A bridgeless buck PF-C rectifier that further improves the low-line effectiveness of the buck front-end by lessening the conduction misfortune through minimization of the quantity of at the same time directing semiconductor parts is presented. Since the proposed bridgeless buck rectifier additionally fills in as a voltage doubler, it tends to be intended to meet symphonies cut off details with a yield voltage that is twice that of an ordinary buck PF-C rectifier. Therefore, the proposed rectifier additionally indicates better hold-up time execution.



VI. RESULTS

Fig 6.1 Simulink circuit





#### VII.FUTURE SCOPE

This control method can be versatile to different topologies for driving edge and trailing edge balance by essentially changing the reference and control input. These outcomes uncover that including the step channel, the dynamic reaction of the yield voltage can be improved by multiple times quicker looked at by without step channel. The yield voltage is detected by the yield voltage sensor and it is given to the voltage speaker, which intensifies the mistake voltage and this voltage is incorporated by the remotely resettable integrator to deliver a variable incline slope voltage in an exchanging cycle.

### VIII. CONCLUSIONS

As the Semi-Bridgeless PF-C help converter takes out the info rectifier connect and the range switch, the vast majority of the conduction misfortune and exchanging misfortunes are decreased so we can accomplish higher proficiency than the regular PF-C support converter and high influence thickness, it tends to be utilized for high burden applications. This paper proposes a blended sign acknowledgment procedure for the CR-M support PF-C AC/DC converters, including simple pinnacle current mode control with computerized voltage circle control. The impact of hysteresis band of the comparator actualize in simple circuit is examined for current circle. In advanced voltage circle, step channel is utilized to wipe out twofold line recurrence on yield voltage to improve dynamic and diminish input line current TH-D. The proposed blended sign PF-C control conspire has been checked by utilizing P-C recreation through PS-IM and Simplis.

#### ACKNOWLEDGMENT

I should need to express my remarkable thanks of thankfulness to my guide similarly as our significant who gave me the splendid opportunity to do this marvellous endeavor, which in like manner helped me in finishing a lot of Research.

#### REFERENCES

- [1] Ninomiya, method of ordinary manner sound decrease in impartial improve switch converter
- [2] Barbi, elevated power feature feature rectifier through summary transmission and commutation losses.
- [3] Wang, power feature pre-regulator among condensed transmission.